

-AUTORT


-4.55.57

0445120387 Injector CRIN3-18 Technical File SKU: DGH130445120387 33

-18.2087

 $e^{i\theta}$ 





Mob/WhatsApp: +86 13410541523 Email: ruby@shumatt.com © 2022 Shenzhen Shumatt Technology Co., Ltd

Tel: +8675523215133 Website: www.shumatt.com

 $\mathbb{S}^{[k]}$ 

SPURPTI

SPANSIN

#### 0445120387 Injector CRIN3-18 Technical File SPRENT SPREAT SPREAT

#### ant i Content 68<sup>55</sup>

SHUDAT SHUDAT SHUDAT SHUDAT

 $\otimes l^{(i)}$ 

	20307 11116	ector CRI	N3-18 Ie	chnical F	ile							3
1.0445	5120387 1.044512	Injector'	s Introdu	uction					S. S			3
<sup>- 20</sup> 1.3	1.044512	20387 In	jector's E	Basic Info	rmation		24.	- 290 T	- 190 I	- 1997 - 1997 -		3
1.	2.044512	20387 In	, jector's (	Common	Part Nur	nber						
	3.044512	20387 In	, jector's l	Matching	Informa	tion	and the	. All Contraction	1.00			4
1.4	2.044512 3.044512 4.044512	20387 In	, iector's F	Paramete	er	-94."	36.	30	30	30	347	
1.	5.044512	20387 In	iector's s	Specificat	tions and	-Dimensi	ons		đ	d		at5
-1. C	6. 04451	20387 Ir	niector's	Quality (	ontrol			1.10 <sup>00</sup>		1.19		
- 300	7. 04451	20387 Ir	niector's	Customiz	ved Servi	Ce	And .	30	.301	301	300	5
	8.044512											
. ANT .	9.044512	20387 In	iector's 1	Cesting St	andard a	and Certif	icate	2313 <sup>600</sup>	A.S.		-19 <sup>00</sup>	7
	10.04451											
1-	11 04451	203874	njector's	Manufa	cturer -	d	d	ч	d a	s	сî	ر
2 0445	<b>11</b> .04451 5120387	Injector 7	Technical	Sunnort	· All	A.S.	al al and a second	and a state		23	-19 <sup>00</sup>	8
2.0113	1.044512	20387 In	iector's F	Part Num	her Loca	tion						8
2-	2 044512	20387 In	iector's I	Annlicatio	n Scena	rios	d at	i	б. ""л	5	Ó s	8
3 <sup>10</sup> 2	2.044512 3.044512	20387 In	iector's l	nstallatio	on Section	31	- States	States -	-states	A.S.	-19 <sup>300</sup>	9
2.	4.044512	0387 Inie	ector's R	easons f	or Not W	orking N	nrmally					9
2	5 044512	20387 In	iector 's		f Damage		Simany	i sat	(°	5	Ó	10
3 <sup>10</sup> 2	5.044512 6.044512	20307 In 20387 In	jector's T	Couses o Technical	Sunnort	Obtainin	g Metho	de	Star.	S.	S.	10
3 0445	3120387	Injector's	Purchae	e and De	liverv	Obtainin	g wietho	us				10
2.0113	1 044512	20387 In	iector's		Davment	Torme	in and	in and	б. <sub>— 20</sub> 7	5	S. Jak	10
8 1 2 ·	5120387 1.044512 2.044512	20307 In 20387 In	jector's I	Viain Sale	s Marko	te Station	S.C.	St. Carlo	810	8100 C	98 <sup>00</sup>	11
э. Э	2.011312						••••••	••••••	•••••	•••••	•••••	
	3 114451	20387 In	iector's [	)eclaratu	on Realin	rements						11
з. З	3.044512 4 044512	20387 In 20387 In	jector's [ iector's 9	Declaratio	on Requi Ways	rements						(† 11 († 11
3. 3.	3.044512 4.044512 5.044512	20387 In 20387 In 20387 In	jector's [ jector's S jector's J	Declaration Shipping ead time	on Requi Ways	rements	States -	A Maria	C		e Ala	11
							on Out o					
3.	6.044512	20387 In	iector's l	ogistics '	Time for	Destinati	on Out o	f China's	Areas			11
3.	6.044512	20387 In	iector's l	ogistics '	Time for	Destinati	on Out o	f China's	Areas			11
3. 3. 4.0445	6.044512 7.044512 5120387	20387 In 20387 In Injector's	jector's l jector's I s Storage	ogistics Packing Standar	Time for d	Destinati	on Out o	f China's	Areas	And the second	e Anti	11 11 12
3. 3. 4.0445	6.044512 7.044512 5120387	20387 In 20387 In Injector's	jector's l jector's I s Storage	ogistics Packing Standar	Time for d	Destinati	on Out o	f China's	Areas	And the second	e Anti	11 11 12
3. 3. 4.0445 5. Com 5.	6.044512 7.044512 5120387 pany Info 1. Compa	20387 In 20387 In Injector's rmation. ny Introc	jector's L jector's F s Storage luction	ogistics Packing Standar	Time for d	Destinati	on Out o	f China's	Areas		с. 	11 11 12 13 13
3. 3. 4.0445 5. Com 5. 5.	6.044512 7.044512 5120387 pany Info 1. Compa 2. Sales-n	20387 In 20387 In Injector's rmation ny Introc nen's Cor	jector's L jector's F s Storage luction ntact Info	ogistics Packing Standar	Time for d	Destinati	on Out o	f China's	Areas			11 11 12 13 13 14
3. 3. 4.0445 5. Com 5. 5. 6. Copy	6.044512 7.044512 5120387 pany Info 1. Compa	20387 In 20387 In Injector's rmation ny Introc nen's Cor	jector's I jector's F s Storage duction ntact Info	ogistics Packing Standar	Time for d	Destinati	on Out o	f China's	Areas			11 11 12 13 13 14 14
3. 3. 4.0445 5. Com 5. 6. Copy	6.044512 7.044512 5120387 pany Info 1. Compa 2. Sales-n yright Stat	20387 In 20387 In Injector's rmation ny Introc nen's Cor	jector's I jector's F s Storage duction ntact Info	ogistics Packing Standar	Time for d	Destinati	on Out o	f China's	Areas			11 11 12 13 13 14
3. 3. 4.0445 5. Com 5. 6. Copy	6.044512 7.044512 5120387 pany Info 1. Compa 2. Sales-n yright Stat	20387 In 20387 In Injector's rmation. ny Introc nen's Cor tement	jector's I jector's F s Storage duction ntact Info	ogistics Packing Standar	Time for	Destinati	on Out o	f China's	Areas			11 12 13 13 14 14
3. 3. 4.0445 5. Com 5. 6. Copy	6.044512 7.044512 5120387 pany Info 1. Compa 2. Sales-n yright Stat	20387 In 20387 In Injector's rmation. ny Introc nen's Cor tement	jector's I jector's F s Storage duction ntact Info	ogistics Packing Standar	Time for	Destinati	on Out o	f China's	Areas			11 12 13 13 14 14
3. 3. 4.0445 5. Com 5. 6. Copy	6.044512 7.044512 5120387 pany Info 1. Compa 2. Sales-n yright Stat	20387 In 20387 In Injector's rmation. ny Introc nen's Cor tement	jector's I jector's F s Storage luction ntact Info	ogistics Packing Standar	Time for	Destinati	on Out o	f China's	Areas	1	5	11 11 12 13 13 14 14
3. 3. 4.0445 5. Com 5. 6. Copy	6.044512 7.044512 5120387 pany Info 1. Compa 2. Sales-n yright Stat	20387 In 20387 In Injector's rmation. ny Introc nen's Cor tement	jector's I jector's F s Storage luction ntact Info	ogistics Packing Standar	Time for	Destinati	on Out o	f China's	Areas	1	5	11 11 12 13 13 14 14
3. 3. 4.0445 5. Com 5. 6. Copy	6.044512 7.044512 5120387 pany Info 1. Compa 2. Sales-n yright Stat	20387 In 20387 In Injector's rmation. ny Introc nen's Cor tement	jector's I jector's F s Storage luction ntact Info	ogistics Packing Standar	Time for	Destinati	on Out o	f China's	Areas	1	5	11 11 12 13 13 14 14
3. 3. 4.0445 5. Com 5. 6. Copy	6.044512 7.044512 5120387 pany Info 1. Compa 2. Sales-n yright Stat	20387 In 20387 In Injector's rmation. ny Introc nen's Cor tement	jector's I jector's F s Storage Juction ntact Info	ogistics Packing Standar	Time for	Destinati	on Out o	f China's	Areas	- - - - - - - - - - - - - - - - - - -	5 38200 5 38200 5 38200 5 38200 5 38200 5 38200	11 11 12 13 13 14 14
3. 3. 4.0445 5. Com 5. 6. Copy	6.044512 7.044512 5120387 pany Info 1. Compa 2. Sales-n yright Stat	20387 In 20387 In Injector's rmation. ny Introc nen's Cor tement	jector's I jector's F s Storage Juction ntact Info	ogistics Packing Standar	Time for	Destinati	on Out o	f China's	Areas	- - - - - - - - - - - - - - - - - - -	5 38200 5 38200 5 38200 5 38200 5 38200 5 38200	11 11 12 13 13 14 14
3. 3. 4.0445 5. Com 5. 6. Copy	6.044512 7.044512 5120387 pany Info 1. Compa 2. Sales-n yright Stat	20387 In 20387 In Injector's rmation. ny Introc nen's Cor tement	jector's I jector's F s Storage Juction ntact Info	ogistics Packing Standar	Time for	Destinati	on Out o	f China's	Areas	- - - - - - - - - - - - - - - - - - -	5 38200 5 38200 5 38200 5 38200 5 38200 5 38200	11 12 13 13 14 14
3. 3. 4.0445 5. Com 5. 6. Copy	6.044512 7.044512 5120387 pany Info 1. Compa 2. Sales-n right Stat	20387 In 20387 In Injector's rmation. ny Introc nen's Cor tement	jector's I jector's F s Storage Juction ntact Info	ogistics Packing Standar	Time for	Destinati	on Out o	f China's	Areas	5 294-2007 5 294-2007 5 294-2007 5 294-2007 5 294-2007 5 294-2007 5 294-2007 5 294-2007	C gy all C g	11 11 12 13 13 13 14 14 14
3. 3. 4.0445 5. Com 5. 6. Copy	6.044512 7.044512 5120387 pany Info 1. Compa 2. Sales-n right Stat	20387 In 20387 In Injector's rmation. ny Introc nen's Cor tement	jector's I jector's F s Storage Juction ntact Info	ogistics Packing Standar	Time for	Destinati	on Out o	f China's	Areas	5 294-2007 5 294-2007 5 294-2007 5 294-2007 5 294-2007 5 294-2007 5 294-2007 5 294-2007	C gy all C g	11 11 12 13 13 13 14 14 14

-18<sup>-55</sup> . 1999 C . States - 1995 <sup>(\*</sup> . 199<sup>4)</sup>.

# 0445120387 Injector CRIN3-18 Technical File SPRIMER

SPLIDET

SHADORT

### $\mathcal{D}_{\mathcal{D}_{\mathcal{D}}}$ 1.0445120387 Injector's Introduction

#### 1.1.0445120387 Injector's Basic Information

1.1.0445120387 I	njector's Basic Information						
Store Title	China made new high quality diesel injector 0445120387 fuel injector						
SKU	DGH130445120387						
1.2.0445120387 I	njector's Common Part Number Martin State						

### 1.2.0445120387 Injector's Common Part Number (1) Injector's Exchange Information

TRUE TRUE	Injector	Part Number	Re-manufactured Part Number			
- ST ST 1	21°° - 21°°	- 54° - 54° - 5	See. Stor	5111 511	20 20 20	
	044	5120387		1		
The The	the Street	Day Day I	1	at at .	The The The	
Station Station 3	stan stan.	attern attern a	th <sup>are</sup> st <sup>are</sup>	SHID SHID	store store sto	

#### (2) Injector's Application Information

Injector Part Number	Car Number	Car Number	Car Number	Car Number
		_ / _		/
The second statement of		the state state		S. J. S.

#### (3) Injector's Part Number Common Writing

#### - All Carl -Start 0445120387, 0 445 120 387, 0445 120 387, 0445120 387, 0 445120387, 0 445120 387



Mob/WhatsApp: +86 13410541523 Email: ruby@shumatt.com © 2022 Shenzhen Shumatt Technology Co., Ltd

### 1.3.0445120387 Injector's Matching Information

Vehicle Brand	Series	Car Model	Engine Model	Production Date	Power (KW)	Horse Power	Emission Standards	Manufacturer	Emissions (L)	Cylinder	Pow Sour (V
	\$	AUDATI SAUDATI	SAWALL SAWALL	Sterney, Sterney,	SPECTATION SH	NOWLY SHOW	Status	IT SHERRIT SHERRIT SH	8		
	3	AUDITI SAUDATI	SPLEEDINT SPLEEDINT	SPREMENT SPREMENT	STRUMPT'ST	umeri sekuni	NT SPLENT	r shann shann st	8		
	3	NUMEST STREET	SPLEEDIT SPLEEDIT	SPREAT SPREAT	SPACEMENT SP	STATE SAUDI	Str. Strang	r station station at	8		
	ş	NUME STREET	SHARONT SHARONT	SPREAT SPREAT	SPARONT SI	States States	51 <sup>-1</sup> 539,5555	T SHERRY SHERRY SK	8		
	ş	Mant Shant	Stann Stann	SPREAT SPREAT	STATIST'S	STATE SALTE	Str. SWIDS	T SHERRE SHERRE SI	5		
	\$	MARINE SPREAT	SHADATT SHADATT	STREET, STREET,	sternert st	UNITE SPACE	Status	C SHADAL SHADAL ST	5		
	\$	AUGUST SALENTS	SPLEENT SPLEENT	SPREATE SPREAT	SPARSAT SI	STATE SHOT	ST SPATION	IT STREAM T STREAM T ST	s.		
	\$	AUDALT SAUDALT	SPLEEDIT SPLEEDIT	SPREAT SPREAT	SPADERT'SH	JOHT SHUD	NT SPADDE	r stant stant st	6		
	3	AUGONT SALGONT	SALESATT SHUDATT	SPREAT SPREAT	SPACEST SH	UDAT SAUDI	STT SPATTS	r strant strant st	5		
	3	AURINE SHARES	SHERDART SHERDART	SPREATT SPREAT	STRIPPIT ST	UDAT SHUDI	ST SALTS	T SHARPATT SHARPATT SH	8		

© 2022 Shenzhen Shumatt Technology Co., Ltd

No. 18

#### 1.4.0445120387 Injector's Parameter

Adaptation System: Common Rail System Injector Series: 120 Series

Parameter Performance: CRIN3-18

Matching Accessories: Gasket F 00R J01 453 (15.1\*7.7\*1.5cm Without Groove)

Injector Type: Electromagnetic Injector

Support System Maximum Pressure: 1,800 Vehicle Configuration Information: /

#### 1.5.0445120387 Injector's Specifications and Dimensions

Injector Size: 21 cm\*7 cm \*6 cm = 882cm<sup>3</sup> (L\*W\*H=V) Injector Net Weight: 0.45kg

Gross Weight: 0.6kg Injector Quality: China Made Brand New Injector **Package Size:** 28cm\*7 cm \*7 cm = 1372 cm<sup>3</sup> Injector Type: Diesel Common Rail Injector MOQ: 4 Pieces

### 1.6. 0445120387 Injector's Quality Control

#### (1) Injector Testing

All injector spare parts are tested for electrical characteristics, accuracy, high temperature, low temperature, withstand voltage, leakage, durability, and various working conditions.

#### (2) Injector Assembling

And the quality control of the injector production and installation process, our company strictly follows the standard product installation data and product installation steps to install, such as injector stroke test, injector solenoid valve tightening torque, injector nozzle tightening torque,

#### (3) Injector Inspection

and the 155 Bur Bar The factory inspection of the injector is undergone full inspection, random inspection, and batch inspection three inspections. Different brands of test benches are used to test the same fuel injector for a total of no less than three times for factory inspection, and the fuel injector installation and test environment are progressed in dust-free workshop.

#### 1.7. 0445120387 Injector's Customized Service

(1) Injector's Customized Service: Meet the customized needs of OEM manufacturers for shell lettering, logo engraving, injector internal packaging, injector external packaging and labels customized, etc.

1997

all?

Injector nozzle engraving	Injector solenoid valve engraving	Injector box and label	<u>-</u>
			يني من
			¢

#### (2) Injector's Customized Service Requirements: -19 C

The purchased of customized injector are not less than 10 pieces. Customized injector packages no less than 1000 pieces.

Customized products involve the need of specify logo, the OEM manufacturer needs to provide trademark  $\mathcal{Gl}^{0,\mathcal{W}}$ authorization and the sample of logo image file. lacksquare Once the customized fuel injector is sold, it cannot be returned or exchanged if there is no quality problems. and and and and and and and and and

#### 1.8.0445120387 Injector's Packing List and Package Size

No.   1   2   3     Image   Image   Image   Fuel Injector   O-Ring   Gasket F 00V C17 503     Name   Fuel Injector   O-Ring   Gasket F 00V C17 503     Description   Fuel injector part number: 0445120387   Ensure to meet the standard of the sealing performance between the injector cap end and the engine   Made of brass, used to ensure the tight fit between the injector and the engine     No.   4   5   6     Image   Nozzle Protective Cover Cap   Injector Inlet Hole Protective Cover   Injector Oil Return Hole Protective Cover     Protect nozzle holes from being polluted and blocked   Injector oille thole from being polluted and blocked   O   9     Image   7   8   9	(1) Inject	tor Spare Parts List	the the the later	5 5 5 5
NameFuel InjectorO-RingGasket F 00V C17 503DescriptionFuel injector part number: 0445120387Ensure to meet the standard of the isealing performance between the injector and the engineMade of brass, used to ensure the tight fit between the injector cap end and the engineNo.456ImageNozele Protective Cover CapInjector Inlet Hole Protective Cover Protect the injector inlet hole from being polluted and blockedInjector Oil Return Hole Protective Cover Protect the injector oil return hole from being polluted and blockedNo.789	No.	In all latter all		30 30 A
Description   Fuel injector part number: 0445120387   Ensure to meet the standard of the sealing performance between the injector cap end and the engine     No.   4   5   6     Image   Made of brass, used to ensure the tight fit between the injector cap end and the engine     Name   Nozzle Protective Cover Cap   Injector Inlet Hole Protective Cover   Injector Oil Return Hole Protective Cover     Description   Protect nozzle holes from being polluted and blocked   Protect the injector oil return hole from being polluted and blocked   Protect the injector oil return hole from being polluted and blocked	an limage			
DescriptionFuel injector part number: 0445120387sealing performance between the injector and the enginebetween the injector cap end and the engineNo.456ImageImageImageImageImageImageImageNameNozzle Protective Cover Cap being polluted and blockedInjector Inlet Hole Protective Cover being polluted and blockedInjector Inlet Hole Protective Cover Protect the injector oil return hole from being polluted and blockedProtect the injector oil return hole from being polluted and blockedNo.789	Name	Fuel Injector	O-Ring	Gasket F 00V C17 503
ImageNozzle Protective Cover CapInjector Inlet Hole Protective CoverInjector Oil Return Hole Protective CoverNameNozzle Protect nozzle holes from being polluted and blockedInjector Inlet Hole Protective CoverInjector Oil Return Hole Protective CoverDescriptionProtect nozzle holes from being polluted and blockedProtect the injector inlet hole from being polluted and blockedProtect the injector oil return hole from being polluted and blockedNo.789	Description	Fuel injector part number: 0445120387	sealing performance between the	between the injector cap end and the
Name Nozzle Protective Cover Cap Injector Inlet Hole Protective Cover Injector Oil Return Hole Protective Cover   Description Protect nozzle holes from being polluted and blocked Protect the injector inlet hole from being polluted and blocked Protect the injector oil return hole from being polluted and blocked   No. 7 8 9	S No. S	31 State 4 32 State	star star star star	56 56 5
Description     Protect nozzle holes from being polluted and blocked     Protect the injector inlet hole from being polluted and blocked     Protect the injector oil return hole from being polluted and blocked       No.     7     8     9	Million St Image St			
Description     being polluted and blocked     being polluted and blocked     being polluted and blocked       No.     7     8     9	Name	Nozzle Protective Cover Cap	Injector Inlet Hole Protective Cover	Injector Oil Return Hole Protective Cover
	Description			
	് No. ്	ST 7 ST	ST ST 8 ST ST	ST 39 37 30
	Standing St		51 <sup>1,0</sup>	
all	all als	I all all all	all all all all	
Name     VCI Anti-rust Bag     Bubble Bag     Injector Packing Box	Name		-	Injector Packing Box
Description     Prevent fuel injector from rusting     Prevent the injector from being damaged by external forces     Place injector and injector accessories	Description		, .	Place injector and injector accessories


A Minors are forbidden to use the fuel injector assembly, O-ring, gasket, nozzle protective cover, fuel injector house protective cover, solenoid valve protective cover, VCI anti-rust bag, and air bubble bag to 10<sup>251</sup> 17550 and the avoid personal injury. 1997 -180 The The

▲ O-ring and gasket are disposable installation accessories, and need to be replaced for re-installation.

A The nozzle protective cover, the injector house protective cover, and the solenoid valve protective all and SPACE. STATE. cover are recyclable accessories that can be reused.

▲ VCI anti-rust bags and bubble bags are non-degradable materials, please dispose of them properly after using.

The injector and the installation parts should be coated with appropriate sealing oil during installation.



#### 1.9.0445120387 Injector's Testing Standard and Certificate

UMATT

We can provide the factory quality inspection test report of each injector to ensure that each injector APP - AURT delivered meets the engine performance indicators.

BOTEN	测试报告	4.05.2019 10:42:09	1000	Co.	0.	0.1	0.1	Chri	-Cirit	00	100
录集企业:									_	_	
	跑址: 检测人:		32.25	SPREED	SILLION	S. S	T SHURR	C. SPARE	C SALES	5 518-505	r S
98: 9086: 98:			20								
向真:	客户胜名:		1.2.2 <sup>154</sup>	STRATES	S. C.	S. S	C. STATES	C. Statist	T SALENT	57.205 519.205	5 - 98
网络柿: ● ● 本政			\$37°**	-86	-90	310	81m	81m	81m	88m	-90%
U号·零件号:				a said	i sel	d	d and	ri Silatari	CT SPASIE	C SPLETS	¢.
LESTABLISTEL: COECOLO-GS11 Millionistel LESANTIEST: 32	检测结果 ******#   *******	8082116 V	57,200	St. San	STRATER'S	STRUESS	SUPERIOR	Styles	51 <sup>4,200</sup>	51,200	9Å
Back:     33       WKRM:     33       Maar:     2015       TL:     324       UL:     141       WE:     43	4 252 2005 2016 2016 2014 203 2016 2014 203 2016 2014 203 2016 2016 203 2016 2016 203 2016	488828 V 	578,5757	578-10787	SPLITT	SPLIDE	SPAINT	SPANNY	Strand	SPRING	ri A
			3,9,575	T StRUTTERT	T SPLER	T SPUTTE	ri Shutari	ri Shunni	ri Shiniri	C Stand	r A
en []ez ]ez ]en ]es ]推诊前	Las at Los 2007015:		2								
0.04451	20387 In	iector's W	arranty l	netructi	one and	T SPACE	r. Shine	574500	1 372.005	C SPARE	r st

#### 1.10.0445120387 Injector's Warranty Instructions

#### (1) . Product Warranty Conditions and Instructions

It is necessary to provide pictures, videos, or test reports detected by the injector inspection equipment when the injector is abnormal during use as evidence to feed back to the salesman. Abnormal conditions are properly explained such as: 1.Smoke, 2. Engine shake, 3. Difficulty starting the SALTON ah 300 Strates. engine, 4. Engine noise, 5. oil leakage etc. all for

#### (2) . Injector Warranty Coverage

Within 15 days after customer receives the 0445120387 injector, if there is a performance failure and the product has no appearance damage, customer can choose to replace it or repair it;

If the 0445120387 injector has performance problems during the warranty period (3 months), and it is confirmed that it is product's problems after testing, you can contact our salesmen to replace the same model or a reworked product with the same performance for free;

If the injector house has obvious scratches, it can only be repaired and it will be returned as it is if the product is confirmed to be fault-free.

Tips: For products not covered by warranty, our company can provide paid maintenance services. For products after paid repaired, the same performance problem will have a free warranty period within 3 months from the date of repairing.

# (3) . Injector Out of Warranty Coverage

The warranty period has expired.

Injector failure caused by high temperature, high pressure, humidity, rain and snow, saline-alkali land, earthquake, and used in abnormal environment.

Customer disassembles or repairs the injector personally resulting in damage to the injector.

Injector damage caused by man-made reasons (throwing, strong magnetic field magnetization, set fire).

Injector failure or injector damage caused by non-injector design, technology, manufacturing, quality and other issues.

Injector failure due to system pressure exceeding system approved pressure.

Injector failure caused by system voltage exceeding approved voltage.

Injector failure caused by impurities (water, lead, aluminum powder, iron powder, sulfide) in the system fuel exceeding the standard requirements.

Injector failure caused by not installing according to the tightening torque specified in the vehicle engine maintenance manual (the tightening torque is too large or too small).

Injector failure caused by not following the installation angle specified in the vehicle engine maintenance manual.

Injector failure caused by not following the cleaning requirements specified in the vehicle engine maintenance manual.

Injector failure caused by failure to replace consumable parts as specified in the vehicle engine maintenance manual.

Injector failure caused by not complying with the intake system fit clearance and exhaust system fit clearance requirements specified in the vehicle engine maintenance manual.

Failure to replace the consumable parts and the fitting clearance of the oil inlet system pipeline and the fuel injector connection in accordance with the fuel intake system specified in the vehicle engine maintenance manual.

### 1.11.0445120387 Injector's Manufacturer

 $s^{\mu\mu}$ 

 $c d^{1/2}$ 


Injector's manufacturer: Shenzhen Shumatt Technology Co., Ltd

#### 2.0445120387 Injector Technical Support

### 2 1 0 4 4 5 1 2 0 2 0 7 Juin story's Dout Number Lesstin

### 2.1.0445120387 Injector's Part Number Location

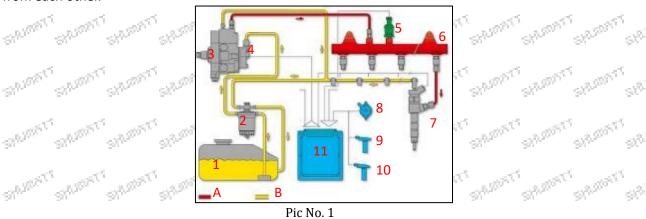
1) E.g.: The injector part number see as follows



#### 2.2.0445120387 Injector's Application Scenarios

Common rail system is an oil supply method refers to the diesel oil from the fuel tank sucked out by the gear pump through the oil-water separator and the gear pump to diesel fine filter, high-pressure pump, common rail pipe, and fuel injector, all together with the closed-loop fuel supply system composed of sensors and ECU that completely separates the generation of injection pressure and the injection process





No.	Name	No.	Name	No.	Name	No.	Name
1	Tank	5	Common Rail Pressure Sensor	9	Engine Crankshaft Sensor	А	High Pressure Oil Circuit
S.200	Diesel Filter	6	Common Rail Pipe	10	Camshaft Sensor	¢ <sup>6°B</sup> ⊰	Low Pressure Oil Circuit
3	High-Pressure Pump	7	Injector	11	ECU Electronic Control Unit		
4	Fuel Gear Pump	8	Accelerator Pedal	AND C	and the and the same	alt of	and and a start of the

#### 2.3.0445120387 Injector's Installation

#### (1) .0445120387 Injector's Installation Precautions :

W.C. A The replacement of the fuel injector must strictly follow the electrical system, the approved pressure of the low-pressure fuel intake system, the approved pressure of the high-pressure fuel circuit system, and fuel system replacement consumables requirements (including the low-pressure fuel circuit system filter and the high-pressure fuel circuit) specified in the vehicle engine maintenance manual,

A Replacement of wearing parts of the fuel system, cleaning requirements for the connection between the fuel system and the injector, the fitting clearance of the fuel injector connection, the installation angle and tightening torque of the injector, the fitting clearance of the intake system, and the fitting clearance of the exhaust system to ensure the service life of the engine and the normal operation of the injector.

A When installing the fuel injector on the engine, it is necessary to clean the engine block, cylinder head and other parts connected to the fuel injector, and ensure that there is no dust, carbon deposits, water, rust spots, etc.

A Before installing, check whether the fuel injector nozzle gasket has been replaced and installed on the fuel injector.

A When installing the fuel injector, apply lubricant between the fuel injector, fuel nozzle sealing gasket and O-ring. The state state

Without replacing new gasket can lead to: deformation of the tight cap of nozzle, deformation of nozzle, deformation of nozzle orifice, oil leakage and air leakage, which will cause serious damage to the fuel injector and nozzle to break and cause damage to the engine. 53<sup>0</sup>1

A When installing the injector on the engine, please carefully check the components related to the installation of the injector, such as the injector pressure plate, screw, injector rod and other accessories are not deformed, and install it in strict accordance with the operation steps of the engine maintenance manual.

▲ It is forbidden to operate the bare injector for a long time in an environment with serious dust pollution and corrosion to iron products.

It is forbidden to operate the bare injector for a long time in a strong magnetic field environment. "The The The The The and the

#### 2.4.0445120387 Injector 's Reasons for Not Working Normally

(1) There is air in the oil circuit of the engine fuel system.

(2) Vehicle oil pump oil supply system is not normal.

(3) Engine common rail system oil leakage or pressure limiting valve damage.

(4) There is a short circuit, cutting out and poor contact in the wiring harness connected to the fuel " States, States, States, States, Strates, Strates, Strates, Strates, injector of the vehicle.

(5) The long-term placement of the injector causes the anti-rust oil to solidify, and the internal de la components are stuck or the oil holes are blocked. - The The The 55

Before installing, carefully check whether other components in the common rail system except the fuelinjector is damaged so as to prevent the fuel injector from not working properly after being replaced. 120

SALANT . na-2.5.0445120387 Injector 's Causes of Damage SPLEDAT SPREAT 579.500 (1) Didn't operate properly according to engine maintenance manual during disassembly or installation, all -185 18 St. 1000 all and the resulting in damage to the injector. 19<sup>5</sup> -

(2) The fuel oil used for the vehicle does not meet the standard cause damage to the injector, such as: the water content in the fuel oil exceeds the standard, iron powder, aluminum powder, sulfide impurities UNST? and the STREET. ATTEN L NEW COL ai<sup>nth</sup> exceed the standard, etc.

(3) The engine is not regularly maintained according to the engine maintenance manual (please refer to the vehicle maintenance manual for the maintenance mileage). For example, failure to replace the lubricating oil of the engine system for a long time will cause abnormal wear of the engine, excessive exhaust gas volume or a large amount of carbon deposits inside the engine. The filter is not replaced during maintenance or the replaced filter cannot reach the original filter standard, all above reasons can cause NUT OF . 1787 C. NS REAL 1992 and the state of the damage to the injector.  $\omega^{(2^n)}$ 

(4) The abrasion of the oil pump produces iron powder and aluminum powder enter the fuel injector and cause damage to the fuel injector.

(5) The deformation and abrasion of fuel tank result in iron powder or aluminum powder entering the fuel injector and causing damage to the fuel injector.

(6) The fuel injector is damaged due to replacement or adjustment of the relevant parts of the fuel injector. For example, the valve clearance does not meet the standard after the engine is repaired, the replacement or modification of the wiring harness connected to the injector fails to meet the original 1000 15 15 15 B a Title Title Title Title Title Title standard. 17. S

(7) The engine is overheated and overloaded for a long time working results in damage to the fuel injector.

(8) The injector will be damaged naturally at the end of its working life. all the

(9) The injector is magnetized (injector parts' magnetic exceeded) causing the injector to not work properly.

A Before replacing the fuel injector, please check the engine parts carefully according to the engine maintenance manual to avoid the fuel injector being damaged again after replacement.

#### 2.6.0445120387 Injector's Technical Support Obtaining Methods

(1) Injector Technical File, visit <u>http://shumatt.com</u> to get the technical file.

(2) Injector Technical Videos

Facebook: Visit https://www.facebook.com/hison.li to get the technical videos, constantly follow can get more information.

YouTube: https://www.youtube.com/channel/UCByvYBx7VjV mAfxh Hu-aw to get the technical videos, ~ 3<sup>6000</sup> -SRI ST  $S^{\mathbb{N}^{\mathbb{N}}}$ constantly follow can get more information. -3<sup>290</sup> 33<sup>390</sup>  $ab^{(0)}$ 

**Shumatt:** Visit <u>http://shumatt.com</u> to get the technical videos.

(3) Injector Information Query Software

1000 100  $e^{i \sum_{i=1}^{n} t_{i}}$  $e^{i \frac{1}{2}}$ TruckBook Parts EPC APP, Android/Apple App Store download and install, visit http://shumatt.com to get the download and installation tutorial

- 977

19

(4) Search The fuel injector test data through TruckBook Parts EPC APP.

#### 3.0445120387 Injector's Purchase and Delivery

#### . all all . and the all a star

#### 3.1.0445120387 Injector's Purchase Payment Terms

#### **Payment Terms:** T/T, PayPal, Alipay, WeChat

 $m^{(2)}$ 

-63<sup>001</sup>

-10<sup>976</sup>

Please contact our salesmen for specific payment information.

#### 3.2.0445120387 Injector's Main Sales Markets

Injector main sales markets: Asia, Europe, North America, South America, Africa etc. Share

#### 3.3.0445120387 Injector's Declaration Requirements

Shumatt can assist customers to provide the following documents for import customs clearance: contract, - ANDER invoice, packing list, bill of lading, insurance policy, certificate of origin, etc. A.M. est for  $\otimes^{(i)}$ 

fel<sup>asti</sup>

SHIP

SA157

#### 3.4.0445120387 Injector's Shipping Ways

Destination in China areas: SF Express, Debon Express, the corresponding logistics company can be provided according to customer requirements in special cases.

Destinations out of China's areas: DHL, UPS, FedEx, TNT air, ocean or other shipping methods required by 53. JUN 514,207 49.5<sup>15</sup> All 34,50 customers. di sa

#### 3.5.0445120387 Injector's Lead time

Lead time: Send out within 3 – 7 working days after receiving payment (Except for special products and special cases).

### 3.6.0445120387 Injector's Logistics Time for Destination Out of China's Areas **DHL Logistics Time:**

Country or Region of Departure	Hong Kong, China	Other Countries or Regions of Asia	Australia and New Zealand	Europe	America	Other Countries
China's Mainland	7 Days	7 Davs	8 Davs	8 Davs	8-12 Davs	7-10 Davs

#### UPS Logistics Time: Country or Region of Departure: China's Mainland

Country of Destination	Estimated Arrival Time	Country of Destination	Estimated Arrival Time	Country of Destination	Estimated Arrival Time
Japan	3 Days	ик 🖗	5-7 Days	Egypt	5-7 Days
Turkey	5-7 Days	Singapore	3 Days	Switzerland	5-7 Days
Bahrain	5-7 Days	Latvia	7-10 Days	7-10 Days New Zealand	
Sri Lanka	5-7 Days	Thailand	3 Days	Austria	5-7 Days
Romania	5-7 Days	Vietnam	3-5 Days	Estonia	5-7 Days
Malaysia	3-5 Days	Israel	5-7 Days	Mexico	7-10 Days
France	5-7 Days	America	5-7 Days	United Arab Emirates	5-7 Days
Italy 5	5-7 Days	Netherlands	5-7 Days	Bengal	7-10 Days
Lebanon	5-7 Days	Philippine	3-5 Days	Greece	7-10 Days
South Korea	3 Days	Spain	5-7 Days	S Myanmar	5-7 Days
Canada	5-7 Days	Germany	5-7 Days	Saudi Arabia	7-10 Days
Portugal	5-7 Days	Australia	5-7 Days	South Africa	7-10 Days
Denmark	5-7 Days	Belgium	5-7 Days	Ukraine	7-10 Days
India	7-10 Days	Qatar	7-10 Days	Poland	5-7 Days
Indonesia			7-10 Days	Pakistan	7-10 Days
Kuwait	7-10 Days	The The The	and the second	the state state as	and a state

The logistics time is for reference only subjects are according to the actual arrival.

#### 3.7.0445120387 Injector's Packing

Mob/WhatsApp: +86 13410541523 Email: ruby@shumatt.com © 2022 Shenzhen Shumatt Technology Co., Ltd


**Domestic express packaging:** Usually wrapped in waterproof scotch tape, such as picture No.2. International express packaging: Wrapped with waterproof yellow tape After wrapping the black 529.578 578.258 5450 3 M  $\otimes \mathbb{R}^{|\mathcal{G}|}$ States protective film, such as picture No. 3.

Pallet Shipping: Use fumigation free and recycling trays that meet export requirements, and use white wrapping protective film to wrap and bind with cable ties for the outside, such as picture No. 4,  $\mathfrak{S}^{[0]}$ Also, the products can be packaged according to customers' requirements.

• The packing tray is made of plastic and can be recycled.

Transparent tape, yellow tape, black wrapping protective film, white wrapping protective film are non A SR. Don - 3<sup>436</sup> degradable materials, please dispose of them properly.

Minors are prohibited from using transparent tape, yellow tape, black wrapping protective film, and white wrapping protective film to avoid personal injury. all all



Domestic express packaging: International express packaging: Wrapped by Transparent tape Wrapped with yellow tape after wrapping black protective film





Pic No. 4

Pallet Shipping: Use pallet that meet export requirements, and use white wrapping protective film to wrap and bind with cable ties  $d^{S^{22}}$ States

#### 4.0445120387 Injector's Storage Standard

#### (1) Choose a suitable storage place 120

 $d\tilde{V}^{2}$ The warehouse and cargo yard where the fuel injector is stored should be kept clean and dry, and away from the factory buildings that generate harmful gases and dust; do not mix with acid, alkali, salt and other substances; the storage place should have a good drainage system; the cargo yard should be flattened with gravel or furnace ash etc. to enhance the water permeability of the surface layer to keep the reservoir area

### drv.

#### (2) Strict requirements of warehousing

Strict inspections should be carried out when the fuel injectors are put into storage, the surface cleaning work should be done well to remove water traces, oil stains, ash and other dirt, remove the rust and do anti-rust treatment in time. Packaged injectors must be protected from damage.

#### (3) Keep the warehouse dry and preventing moisture

The relative humidity is usually below 70% for the fuel injectors placed in the room, and the corrosion 100 all h of the fuel injectors is significantly reduced. The The The 100

Injectors must be stored in the warehouse, and they are forbidden to store in the same warehouse with commodities with high water content. 17.900

#### (4) Stack Properly

17.600 P. Stars ast Ch 125 and the After the injector is exposed to rain, the corrosion rate will increase significantly. The purpose of sealing is to isolate the injector from rainwater and humid air, so the warehouse window should be checked Trans. Trans. in time to avoid rainwater entering the warehouse

If the fuel injector package is damaged, it should be repaired or replaced; when the package is damp, the packaging material should be dried; if the original anti-corrosion and oil applied at the factory is found to be damaged or dried up, it should be cleaned and re-applied oil in time.

It is forbidden to leave the injector exposed in the air for a long time.

It is forbidden to store acids, alkalis, salts and other substances together with the injector.

A The unpacked fuel injector must be rust-proof during secondary storage.

#### 5. Company Information



Chinese Name: 深圳市舒马特科技有限公司 English Name: Shenzhen Shumatt Technology Co., Ltd

**Mob Phone/WeChat:** +86-13410541523

HK Telephone: +852-67653519

Telephone: +86-755-23215133

Email: ruby@shumatt.com

Website: www.shumatt.net

Mob/WhatsApp: +86 13410541523 Email: ruby@shumatt.com © 2022 Shenzhen Shumatt Technology Co., Ltd

Shenzhen Office: 11-12, Floor 14, Building 13, Qinchengda Building, Exit A, Honglang North Subway Station, Bao'an District, Shenzhen, China's Mainland

Shenzhen Office: Room 428-430, Building B, Huafeng Zhigu Technology Industrial Park, Exit B, Fuyong Metro Station, Bao'an District, Shenzhen, China's Mainland

Hong Kong Office: Jianfa Street Industrial Zone, Tuen Mun, New Territories, Hong Kong, China

After-sales Service Address: Please contact our salesmen to obtain and provide the corresponding product maintenance reasons (Reference: <u>1.10.0445120387</u> Injector Warranty Instructions)

No.	Name	WeChat/ WhatsApp	Email	Facebook	YouTube
1,000	Ruby	+86-13410541523	ruby@shumatt.com	Hison Li	Hison Li
2	lvy	+86-18025309821	sales@shumatt.com	Ivy Shumatt	Shumatt IVY
3	Rebecca	+86-18025349821	sales01@shumatt.com	Rebecca SHUMATT	SHUMATT Rebecca
4	Janny	+86-18028749821	sales02@shumatt.com	Janny shumatt	Janny Shumatt
5	Sam	+86-13316859821	Sales8@shumatt.com	Shumatt Sam	Sam Shumatt
6	Natalie	+86- 18938945856	sales15@shumatt.com	Shumatt Natalie	Lin Natalie
76	Ada	+86-1342286353	sales5@shumatt.com	Shumatt Ada	Ada Shumatt
8	Hison Li	+86-18318811871	web@shumatt.com	Hison Li	Hison Li
9	Mecca	+86-18938948618	sales11@shumatt.com	Shumatt Mecca	Shumatt Mecca
10	Eric	+86 18319033618	sales3@shumatt.com	5 - A	1 A.
$1^{(0)}$	Wayne ( Joaquín en español )	+86-13316959821	wayne@shumatt.com	shumattwayne	Wayne Shumatt
12	Sylvia	+86 18312499884	sales6@shumatt.com		
	1 1 1 1	Visit http://shumatt.com to ob	ptain the latest information of salesmo	en 🦪	5 5
- 69	The second	PS: Shumatt's sales-men's e	mails are all end with @shumatt.com	1	1. all

#### 5.2. Sales-men's Contact Information

#### 6. Copyright Statement

The copyright of any contents (including but not limited to parameters, data, text, charts, images, sounds or videos, etc.) provided in "0445120387 Injector CRIN3-18 Technical File" belong to Shenzhen Shumatt Technology Co., Ltd. Without the prior written permission of Shenzhen Shumatt Technology Co., Ltd., you are not allowed to modify any contents in "0445120387 Injector CRIN3-18 Technical File" in any way. At the same time, any conditions to spread, re-post, display the contents of "0445120219 Injector CRIN3-18 Technical File" should indicate that the cited article is from Shenzhen Shumatt Technology Co., Ltd., Any actions failure to follow above conditions to use "0445120387 Injector CRIN3-18 Technical File" will violate the "Copyright Law of the People's Republic of China" and other laws and regulations and the provisions of relevant international conventions.

